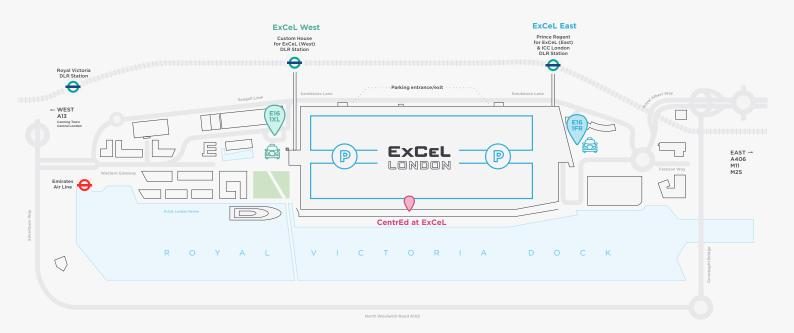
# Meeting us at the West Entrance?



### ZONE 3

#### Using public transport?

All DLR trains towards Beckton and Gallions Reach will stop at Custom House which is in Zone 3.

Alight at Custom House follow the signs to ExCeL, (don't forget to tap out). Turn left into the entrance under the glass pyramid. Take a seat and call your contact.



#### Emirates Airline Cable Car?

The UK's first urban cable car, known as the Emirates Air Line, connects ExCeL London to The O2 and North Greenwich tube station.

A cabin arrives every 30 seconds and flights last approximately 10 minutes — except during peak commuter times when it runs a bit quicker. You can use your Oyster Card or buy a journey at the ticket office.

Turn right out of the cable car station. You will see the venue straight ahead. Go straight up the steps or the ramp. You will see the glass doors straight ahead of you. Go in, take a seat and call your contact.



#### Driving?

Let us know your registration number and we'll book you into our car park. Please note that the car park is restricted to vehicle heights of up to 1.9m.

Drive to ExCeL London using any of the main routes into London, including the M25 and M11, the North Circular, A406 and the A13. As you get closer, you'll pick up signs for Royal Docks, City Airport and ExCeL.

#### For your sat nav use E16 1XL.

Park in zones 1, 2, 13 or 14. Follow the venue entrance signs and go up one flight of stairs or take the lift. When you arrive on the central Boulevard head towards the S4 and the lower hall numbers, passing the Platinum Suite and then you will arrive at the west entrance. Take a seat and call your contact.




#### Arriving by taxi?

Please let the driver know that the post code for the taxi drop off point is E16 1XL post code.

Go up the steps or the ramp from the taxi rank. You will see the glass doors straight ahead of you. Go in, take a seat and call your contact.

# Meeting us at the East Entrance?





#### Using public transport?

All DLR trains towards Beckton and Gallions Reach will stop at Prince Regent which is in Zone 3.

Alight at Prince Regent follow the signs to ExCeL, (don't forget to tap out). Keep walking straight ahead until you can see the venue stretching down the right hand side. Take a seat and call your contact.



#### Driving?

Let us know your registration number and we'll book you into our car park. Please note that the car park is restricted to vehicle heights of up to 1.9m.

Drive to ExCeL London using any of the main routes into London, including the M25 and M11, the North Circular, A406 and the A13. As you get closer, you'll pick up signs for Royal Docks, City Airport and ExCeL.

#### For your sat nav use E16 1FR.

For the east entrance, park in zones 7,8,9 or 10. Go up the escalators to level 1 and take a seat.

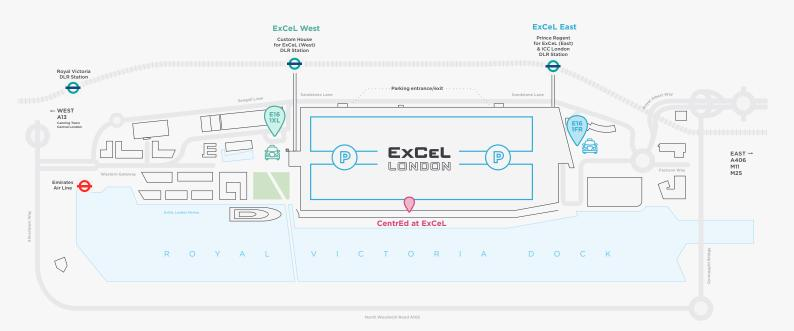


#### Arriving by taxi?

Please let your driver know that the post code for the taxi drop off point is E16 1FR.

Go into the venue, take the escalators to the level 1, take a seat and call your contact.

## Meeting us at CentrEd?



### ZONE 3

#### Using public transport?

All DLR trains towards Beckton and Gallions Reach will stop at Custom House which is in Zone 3.

Alight at Custom House follow the signs to ExCeL, (don't forget to tap out). Pick up the signs to CentrEd going past the west entrance and following the path down with the dock on your right- hand side. The entrance is about 100m on the left-hand side. Take a seat in reception and call your contact.



#### Arriving by taxi?

Please let the driver know that the post code for the taxi drop off point is E16 1XL post code.

Go up the steps or the ramp. You will see the doors to ExCeL straight ahead of you. Turn right, following the path down with the dock on your right- hand side. The entrance is about 100m on the left-hand side. Take a seat in reception and call your contact.



#### Driving?

Let us know your registration number and we'll book you into our car park. Please note that the car park is restricted to vehicle heights of up to 1.9m.

Drive to ExCeL London using any of the main routes into London, including the M25 and M11, the North Circular, A406 and the A13. As you get closer, you'll pick up signs for Royal Docks, City Airport and ExCeL.

#### For your sat nav use either E16 1XL.

Park in zone 14. Follow the signs to CentrEd. Take a seat in reception and call your contact.

## Arriving early at ExCeL?



Get a discount from one of the food outlets on a hot drink if you have a reusable cup.



Fill up your bottle with water at the free fountain closest to you on the Boulevard.